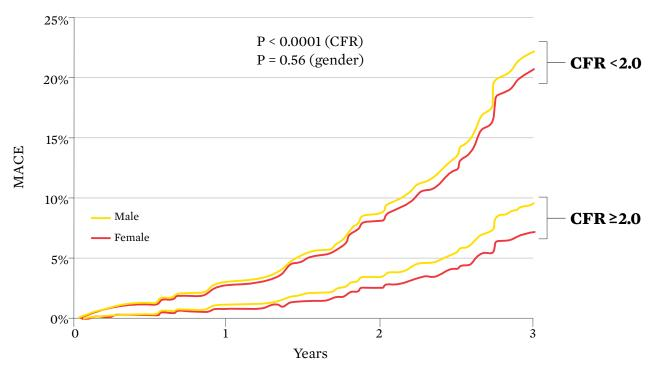


PressureWire[™] X Guidewire with the CoroFlow[‡] Cardiovascular System is the **only solution in the catherization laboratory (cath lab)** able to detect both epicardial disease and microvascular dysfunction with Index of Microcirculatory Resistance (IMR) and Coronary Flow Reserve (CFR).^{1,2}

CORONARY FLOW RESERVE ASSOCIATED WITH MACE RISKS³



CMD is defined by cardiac positron emission tomography/computed tomography CF < 2 in patients without overt obstructive coronary artery disease. MACE= Major adverse cardiovascular events Image adapted from Taqueti et al, $JAm\ Coll\ Cardiol\ 2018^3$

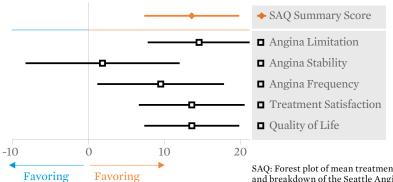
Ford TJ, et al. 1-year outcomes of angina management guided by invasive coronary function testing (CorMicA). JACC Intv. 2020; 13:33-45.
 Taqueti VR, et al. Coronary microvascular disease pathogenic mechanisms and therapeutic options: JACC state-of-the-art review. J Am Coll Cardiol. 2018;72:2625-2641. doi:10.1016/j.jacc.2018.09.042.



 $^{1.\} Pressure Wire \ ^{\scriptscriptstyle{\top}} X\ Guidewire\ Instructions\ for\ Use\ (IFU)\ \&\ CoroFlow \ ^{\scriptscriptstyle{\dagger}}\ Cardiovascular\ System\ IFU.\ Refer\ to\ IFU\ for\ additional\ information.$

IMPROVING QUALITY OF LIFE FOR CMD PATIENTS

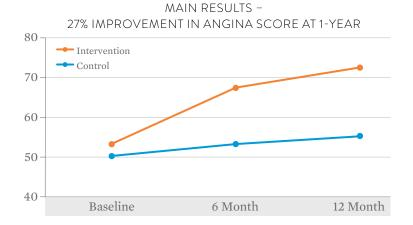
In the CorMicA trial, diagnosing and treating CMD with stratified medical therapy led to sustained angina improvement and better quality of life.¹



Comprehensive physiology assessment of epicardial arteries (with Fractional Flow Reserve: FFR) and the microvasculature (with IMR and CFR) and treatment with medical therapy was compared to angio-only assessment.

SAQ: Forest plot of mean treatment in angina summary score (95% CI) and breakdown of the Seattle Angina Questionnaire (SAQ) score domains. The angina summary score is the mean of 3 angina domains (limitation, frequency, and overall quality of life).

The CorMicA trial provides a hypothesis-generating diagnostic and treatment approach that improved quality of life for patients with INOCA at 1 year following invasive coronary angiography.¹



TREATMENTS PRESCRIBED IN CORMICA:

- Guideline directed therapy for microvascular angina e.g., beta-blocker & lifestyle
- Guideline directed therapy for vasospastic angina
 e.g., calcium-channel blocker & lifestyle
- Cease antianginal therapy for non-cardiac chest pain +/- non-cardiac Ix

In the cath lab, IMR is more reproducible and specific for assessing the microvasculature than CFR and may be more predictive of outcomes.²

- 1. Ford TJ, et al. 1-year outcomes of angina management guided by invasive coronary function testing (CorMicA). JACC Intv. 2020; 13:33-45.
- 2. Fearon WF, et al. Prognostic value of the Index of Microcirculatory Resistance measured after primary percutaneous coronary intervention. *Circulation*. 2013;127(24):2436-2441. doi:10.1161/CIRCULATIONAHA.112.000298

CAUTION: This product is intended for use by or under the direction of a physician. Prior to use, reference the Instructions for Use, inside the product carton (when available) or at vascular.eifu.abbott or at medical.abbott/manuals for more detailed information on Indications, Contraindications, Warnings, Precautions and Adverse Events. This material is intended for use with healthcare professionals only.

Illustrations are artist's representations only and should not be considered as engineering drawings or photographs. Photo(s) on file at Abbott.

Information contained herein for DISTRIBUTION outside the U.S. ONLY. Check the regulatory status of the device in areas where CE marking is not the regulation in force.

Abbott International BVBA

control

intervention

Park Lane, Culliganlaan 2B, 1831 Diegem, Belgium, Tel: 32.2.714.14.11

™ Indicates a trademark of the Abbott Group of Companies.

[‡] Indicates a third-party trademark, which is property of its respective owner. www.cardiovascular.abbott

